Benefit Payments by County of Residence Benefit Payments by County of Residence

County	Number of Retirees	FY24 Total Gross Pay (In Thousands)	Number of Active Members	r County	Number of Retirees	FY24 Total Gross Pay (In Thousands)	Number of Active Members
Appling	380	\$ 15,317	539	Dade	158	\$ 5,683	232
Atkinson	109	4,456	230	Dawson	402	16,961	1,014
Bacon	207	8,080	328	Decatur	408	15,144	641
Baker	54	2,099	59	DeKalb	7,100	330,776	17,823
Baldwin	897	34,381	1,528	Dodge	365	13,575	523
Banks	240	8,695	481	Dooly	166	6,581	197
Barrow	970	35,621	3,147	Dougherty		68,682	2,480
Bartow	1,347	51,148	2,874	Douglas	1,143	42,869	3,875
Ben Hill	300	11,262	467	Early	247	9,843	278
Berrien	303	11,299	536	Echols	51	1,644	53
Bibb	2,086	80,839	3,497	Effingham	762	26,120	2,216
Bleckley	337	12,047	453	Elbert	385	13,453	543
Brantley	230	7,912	522	Emanuel	479	18,597	701
Brooks	276	10,046	242	Evans	182	6,516	298
Bryan	480	16,853	1,507	Fannin	494	19,971	442
Bulloch	1,733	67,791	3,519	Fayette	2,320	101,854	3,339
Burke	371	12,341	612	Floyd	1,772	73,341	2,286
Butts	330	12,867	638	Forsyth	2,023	82,142	5,487
Calhoun	115	4,275	130	Franklin	474	18,520	693
Camden	595	22,119	1,314	Fulton	7,196	334,409	21,418
Candler	214	7,640	303	Gilmer	573	23,605	572
Carroll	2,261	87,354	4,399	Glascock	38	1,121	101
Catoosa	741	26,870	1,508	Glynn	1,658	71,058	2,027
Charlton	121	4,663	219	Gordon	729	27,172	1,357
Chatham	3,446	136,635	6,511	Grady	374	14,967	576
Chattahoochee 32		1,274	137	Greene	404	19,023	397
Chattooga	368	13,753	543	Gwinnett	6,631	259,394	21,502
Cherokee	3,378	135,511	7,745	Habershan	n 802	31,599	1,294
Clarke	3,610	168,960	7,695	Hall	2,987	125,583	5,402
Clay	49	1,873	53	Hancock	190	6,985	237
Clayton	1,605	60,934	5,127	Haralson	471	17,114	914
Clinch	124	5,430	185	Harris	785	31,154	1,200
Cobb	7,585	311,512	18,357	Hart	522	22,071	481
Coffee	656	25,204	1,131	Heard	150	5,148	242
Colquitt	753	29,088	1,126	Henry	2,377	94,155	8,507
Columbia	2,948	118,862	5,501	Houston	2,128	82,554	4,760
Cook	281	10,068	541	Irwin	181	7,374	269
Coweta	2,028	81,883	4,149	Jackson	1,582	61,543	3,908
Crawford	195	7,206	195	Jasper	277	10,788	519
Crisp	363	14,770	462	Jeff Davis	205	8,035	404

County	Number of Retirees	FY24 Total Gross Pay (In Thousands)	Number of Active Members		Number of Retirees	FY24 Total Gross Pay (In Thousands)	Number of Active Members
Jefferson	281	\$ 10,881	352	Richmond	3,335	\$ 120,573	4,856
Jenkins	168	5,991	210	Rockdale	1,050	42,821	2,793
Johnson	162	6,372	192	Schley	76	2,552	175
Jones	452	17,664	719	Screven	306	11,299	422
Lamar	331	12,712	531	Seminole	172	6,953	195
Lanier	114	4,209	230	Spalding	1,083	44,613	1,516
Laurens	894	36,180	1,323	Stephens	466	18,227	685
Lee	485	18,968	1,136	Stewart	82	3,323	82
Liberty	486	16,343	1,349	Sumter	606	24,992	854
Lincoln	209	9,100	218	Talbot	107	3,577	82
Long	97	3,217	478	Taliaferro	21	770	28
Lowndes	1,991	76,341	3,683	Tattnall	277	9,699	598
Lumpkin	692	26,698	1,072	Taylor	157	5,862	205
Macon	184	6,452	220	Telfair	207	7,884	280
Madison	987	32,785	1,547	Terrell	148	5,585	193
Marion	121	3,847	189	Thomas	846	34,278	1,238
McDuffie	381	14,674	568	Tift	975	38,125	1,609
McIntosh	222	8,914	283	Toombs	437	16,166	761
Meriweth	er 309	11,873	344	Towns	327	13,438	241
Miller	115	4,321	150	Treutlen	132	4,796	162
Mitchell	303	11,109	513	Troup	1,006	39,034	1,629
Monroe	489	19,645	654	Turner	183	6,638	262
Montgom	ery 206	8,069	265	Twiggs	102	3,419	141
Morgan	525	22,749	730	Union	530	21,533	481
Murray	461	18,925	818	Upson	488	17,922	725
Muscogee	2,695	106,319	4,010	Walker	728	26,713	1,484
Newton	1,113	41,710	3,499	Walton	1,534	60,239	3,992
Oconee	1,767	83,007	2,634	Ware	596	23,173	979
Oglethorp	e 553	19,204	622	Warren	83	3,015	127
Paulding	1,387	49,038	4,683	Washingto	n 332	12,907	530
Peach	561	23,267	858	Wayne	506	18,435	774
Pickens	820	33,715	791	Webster	38	1,489	47
Pierce	357	13,401	627	Wheeler	112	4,940	120
Pike	403	15,407	660	White	638	25,248	744
Polk	592	24,107	1,177	Whitfield	1,207	49,741	2,252
Pulaski	176	7,118	242	Wilcox	156	6,867	203
Putnam	535	22,094	569	Wilkes	218	8,486	263
Quitman	29	936	28	Wilkinson	167	5,859	232
Rabun	391	17,360	344	Worth	322	11,771	384
Randolph	125	5,142	177	Outside GA	*	785,437	
			'	Total Gros	s Pay	\$6,224,330	

Note: Data compiled according to address on file with TRS at 6/30/2024.

The Economic Impact of Teachers' Pensions in Georgia





Teachers
Retirement
System of
Georgia

404-352-6500 www.trsga.com









^{*}Pension benefits paid to TRS retirees and beneficiaries residing outside the State of Georgia.



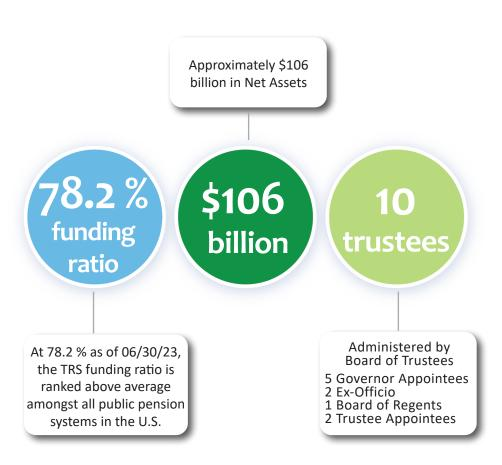
TRS at a Glance

The Multiplier Effect

Pensions generate spending, and the economic impact of retired educators

throughout Georgia is significant. This "multiplier" incorporates the direct, indirect, and induced impacts of retiree spending, as it ripples through the

Member Stats as of 06/30/2024



state economy.

\$6.2
billion

PENSION BENEFIT
The amount in TRS benefit payments to retirees.

DIRECT IMPACT

The amount of TRS retiree pension payments that support purchases throughout the state.

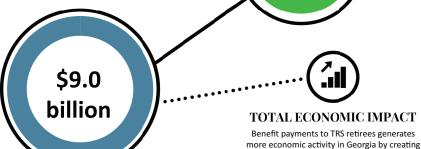
\$2.8 billion INDIRECT IMPACT

As a result of the purchase, everyone involved...owner of the company, contractors, builders, mortgage brokers, real estate agents, etc...earn money they can spend and put back into the local economy.

more jobs and increased expenditures on local

goods and services.

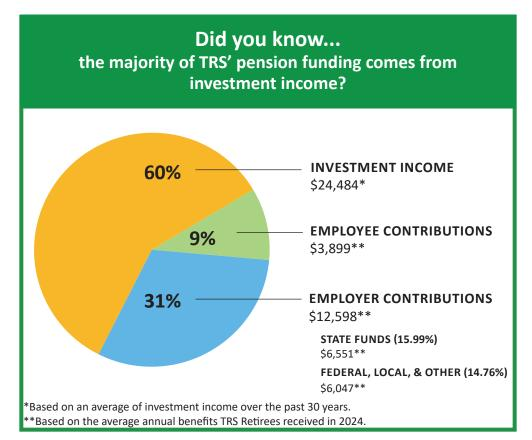




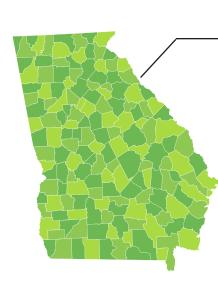
Based on a pension study by www.nirsonline.org.

Each \$1 in state and local pension benefits paid to Georgia residents ultimately supports \$1.45* in total output in the state.

*Based on the *Pensionomics 2025* report by www.nirsonline.org.



Economic Impact of Retired Educators



IN FISCAL YEAR 2024:

- TRS paid \$6.2 billion to its retirees.
- 68,293 jobs in Georgia were supported by TRS retirees' pension income.
- TRS pension benefits contributed to \$9.0 billion in total economic output.